

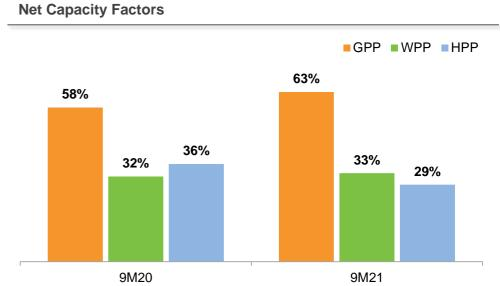
ZORLU RENEWABLES

Review of 3Q21 Operational Results

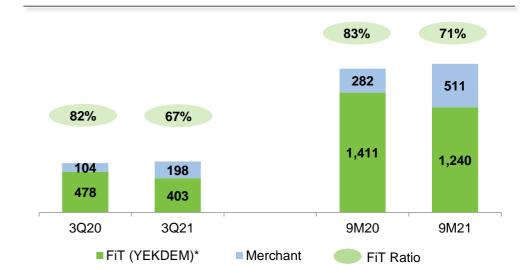
30 November 2021



Net Electricity Generation (GWh) 3% 1,751 1,694 3% 582 602 3Q20 3Q21 9M20 9M21



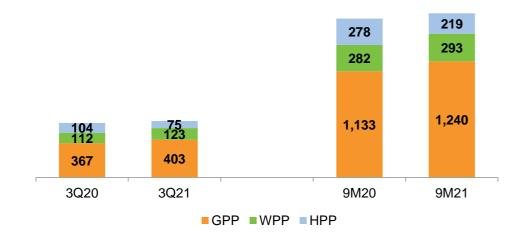
Net Generation Under FiT Mechanism* (GWh)



ZORLU

Renewables

Net Generation by Technology (GWh)

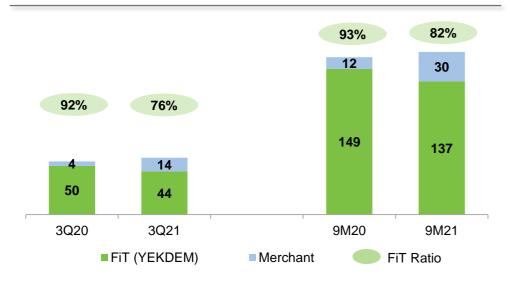


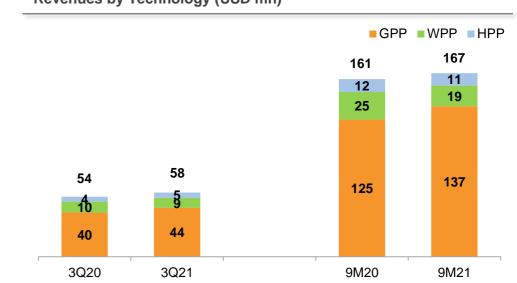
* YEKDEM is the Turkish FiT mechanism which provides USD based fixed price support for electrical energy produced from renewable energy sources

Revenues

Revenues (USD mn)

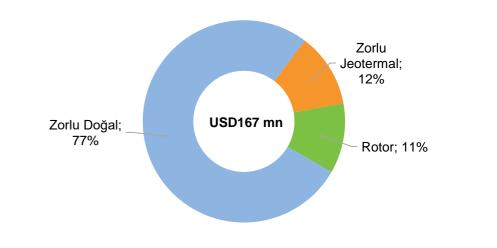
Revenues Under FiT Mechanism (USD mn)





Revenues by Technology (USD mn)

Revenues by SPV (USD mn) - 9M21



EBITDA

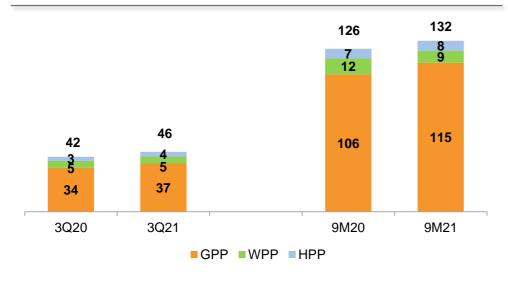
EBITDA (USD mn)

 78%
 81%
 79%
 78%
 79%

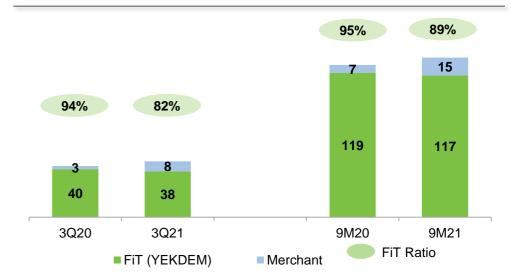
 3Q20
 2Q21
 3Q21
 9M20
 9M21

EBITDA Margin

EBITDA by Technology (USD mn)



EBITDA Under FiT Mechanism (USD mn)



ZORLU Renewables

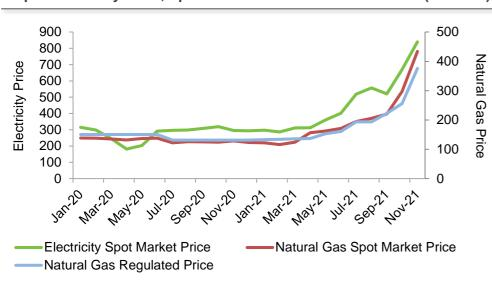
Financial Debt

Maturity Profile of Financial Debt (USD mn) 318 262 225 119 119 262 85 81 38 38 93 85 82 81 82 1-2 years 2-3 years 3-4 years 4-5 years <1 year >5 years Bank Loans Eurobond

Eurobond; 297; 30% Project Finance US\$ 987 mn Loans; 686; 70% Lease Liabilities; 3; 0% Related Party Debt; 1; 0%

Breakdown of Gross Financial Debt (USD mn)

Market Development

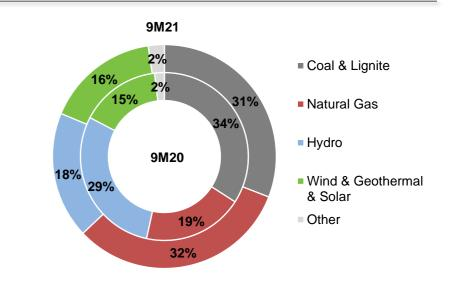


Spot Electricity Price, Spot Gas Price and Botas Gas Tariff (TL/MWh)

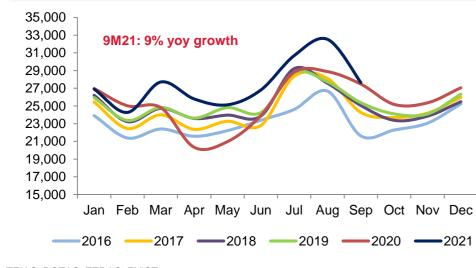


Average Spot Electricity Prices vs FiT (USc/kWh)

Generation By Source



ZORLU Renewables



Monthly Electricity Consumption (GWh)

Source: TEIAŞ, BOTAŞ, TEDAŞ, EXIST

Zorlu Enerji Investor Relations

Zorlu Enerji Elektrik Üretim AŞ Levent 199, Büyükdere Cad. No: 199 34394 Şişli – İSTANBUL www.zorluenerji.com.tr

Serap MUTLU Başak DALGA Ekin Biçen ÖCAL Aybüke ÇOLAK + 90 (212) 456 34 54/56/57



The information and opinions in this document have been obtained by Zorlu Renewables from sources believed to be reliable; however, Zorlu Renewables does not guarantee the accuracy, correctness or completeness of such information. The Company does not accept any liability whatsoever for any direct or consequential loss arising from any use of this document or its contents. All estimates contained in this document are the opinions of the Company and can be subject to change without notice. The information contained in this document is published for the assistance of recipients; it can not be interpreted as an advice to the investors and the Company can not be held responsible for the results of investment decisions made on account of this document. This document is strictly confidential and may not be reproduced, distributed or published for any purpose.